
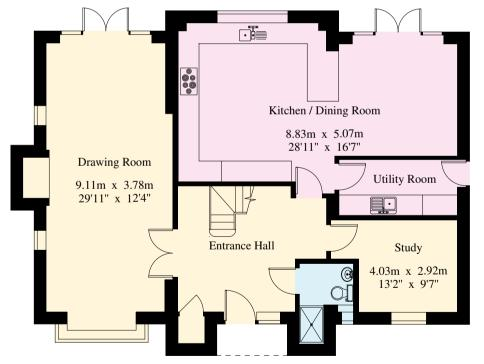
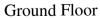
Meadow View

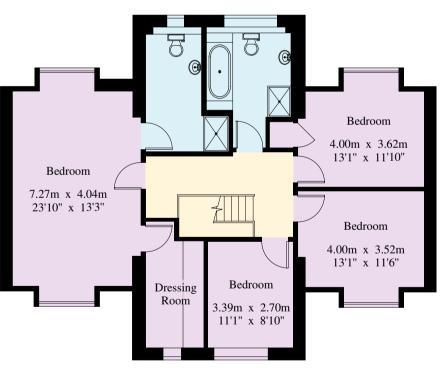
House - Gross Internal Area : 224.3 sq.m (2414 sq.ft.) Garage - Gross Internal Area : 31.1 sq.m (334 sq.ft.)












First Floor



This plan is for guidance only and must not be relied upon as a statement of fact. Attention is drawn to the Important Notice on the last page of the text of the Particulars.

© 14/06/12 Trueplan (UK) Ltd. 01892 614 881